


INTRODUCING THE NEW MINI INVERTERS BY READY-LITE



FOR ECONOMICAL, RELIABLE POWER IN AN EMERGENCY, DEPEND ON MINI INVERTERS



LED technology in emergency lighting systems has increased efficacy and decreased energy requirements so that an entire floor or large area can be powered by a Mini Inverter. Today's highly efficient Mini Inverter-powered emergency lighting systems consume less energy and require fewer units for maximum economy and reliability.

Ready-Lite® is known for high quality, reliable emergency lighting and exit signs for commercial and harsh industrial environments.

Manufacturing and production operations in Canada allow Ready-Lite® to offer optimal lead time, service, and quality.

Mini Inverter Features

- Provides 300W to 1440W of emergency power to exit signs and emergency lighting equipment for 30 minutes.
- Optimizes space by powering multiple remote fixtures, and allows additional Mini Inverters to be added where needed, instead of requiring one large central emergency power system.
- Powers normally-on light fixtures in an emergency, providing an aesthetically-pleasing option for high-visibility areas.
- Provides 100% power/lumen output, with less than 1 second of transfer when power fails.
- Allows fixtures to be on, off, switched or dimmed (TRIAC dimming), and can be used with LED fixtures and most light sources except HID.

Nexus® real-time monitoring system compatibility provides higher levels of reliability.

Ready-Lite® Mini Inverters are compatible with the Nexus® real-time monitoring and network management system. Diagnostics, monthly and annual functional tests required by building codes, maintenance logs, and compliance reports for Mini Inverter-powered exit signs and emergency lighting (including LED fixtures) can all be managed with the Nexus® system. Nexus® monitors total load on the mini-inverter from a central control unit. Using wireless communication and building automation, the Nexus® system can contribute to achieving LEED certification and sustainability objectives.

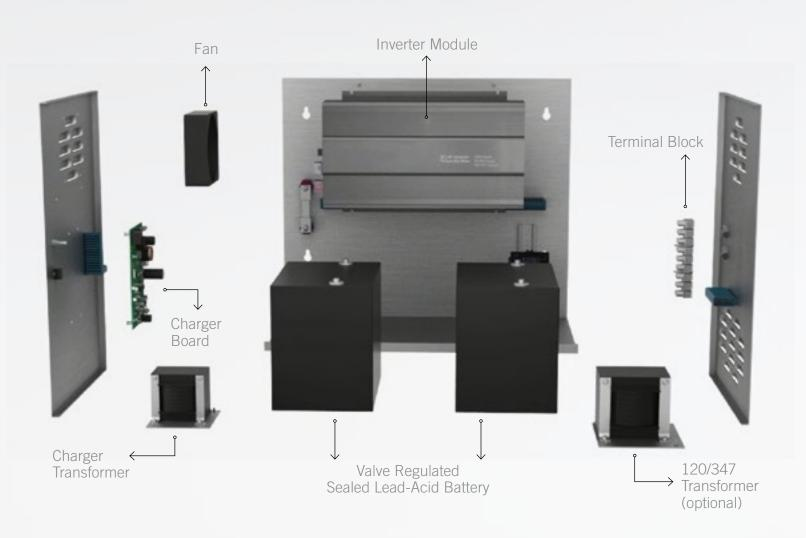
Designed and manufactured for reliability.

Ready-Lite® Mini Inverters have fully-featured self-diagnostics that test all connected loads and batteries, and use a long-life, maintenance-free, lead acid battery to ensure that when the main power fails, the emergency lighting system will be on. Each Mini Inverter is cUL Listed and meets CSA141-15, and is designed and manufactured for North American safety standards.



When main power fails, rest assured that the Mini Inverter lighting system. For increased reliability. the Mini Inverter can be connected to the **Nexus®** monitoring management system.

sign system for extra safety and security



CHOOSING THE RIGHT BACKUP POWER SYSTEM

Back-up power can be provided in many ways. However, even though certain methods are suitable for critical applications, they may not be suitable for Emergency Lighting. This is because an Emergency Lighting system has unique load characteristics. Since Emergency Lighting is a critical life safety installation, it must be designed with its specific load characteristics in mind. Mini Inverter systems are specifically designed to provide emergency power for Emergency Lighting systems in a power failure.

MINI INVERTER FEATURES & BENEFITS

FEATURES

Self-Diagnostics/Self-Testing

The diagnostic/charger is a fully self-contained, fully automatic microcontroller- based system. Any fault condition causes a status LED indicator to blink, identifying the nature of the fault. Every 30 days, the sequence generator will generate a command to energize the transfer relay for a variable test period based on code requirements (1 minute each month, 10 minutes after 6 months, and 30 minutes after 12 months).

System Design

Inverter and charger modules utilize highly reliable solid state electronics. The modules feature input and output protection, and they measure and limit their own current.

Capacity

Capacity is available starting at 300W up to 1440W in 120V and 347V (347V not available in 300W)

True Sine Waveform

Using a solid-state, pulse width modulation (PWM) inverter, Mini Inverter systems produce pure sinusoidal output waveform with less than 5% Total Harmonic Distortion (THD) for linear loads.

Nexus Monitoring System

The Mini Inverter is compatible with Nexus®, a real-time monitoring system that manages the status of the total load on the mini-inverter from a central control unit. Nexus® runs diagnostics, performs required monthly and annual functional tests as per Building Codes, generates maintenance logs and runs compliance reports.

BENEFITS

Code Compliance

Reduces testing/service time for a minimal maintenance cost, while ensuring that local safety codes are met, and provides system reliability in a power failure condition.

High Performance

The Mini Inverter is a rugged, easy-to-maintain system with exceptional performance for emergency lighting use. It offers exceptional overload performance without the need to over-specify the rating.

Versatile Applications

Mini Inverter systems can be used in almost every type of building, and are ideal for architecturally sensitive applications or when maintenance costs and testing of individual unit equipment becomes significant. The smaller unit size of the Mini Inverter allows more flexibility and minimizes testing. The Mini Inverter can be installed at a distance, offering the opportunity to hide the unit from view and maintain the architectural design by powering normally-on luminaires.

Maximum Light Output

The Mini Inverter will deliver 100% power / lumen output of the fixture up to the specified run time. It is compatible with all fluorescent ballast, LED drivers or incandescent light sources.

Reliability Through Technology

Nexus® allows for maintenance time and cost savings, and ensures that the emergency lighting fixtures will perform when needed. Nexus® can contribute to LEED certification and support sustainability objectives.



new product



Type:	
Project/Location:	
Contractor:	
Prepared By:	
Date:	
Model No.:	

The **Mini-Inverter** is a cUL Listed stand-alone pure sine wave output inverter designed to provide power to designated emergency lighting fixtures. In a power loss situation, it will supply power from the onboard battery supply.

The **Mini-Inverter** works in conjunction with incandescent, LED, and fluorescent fixture types and will automatically run switched, normally-on, or normally-off designated emergency fixtures.

The **Mini-Inverter** is ideal for applications requiring an emergency source for lighting arrangements that utilize multiple lamp and fixture types and is available in surface mount and comes with a one year warranty and nine-year pro-rata battery warranty.

TYPICAL SPECIFICATIONS

Emergency lighting shall be provided by inverter unit equipment designed to operate designated incandescent, fluorescent and LED fixtures on emergency power at their full nominal lumen rating during the full 30 minute emergency discharge cycle. System output will be rated at ______ watts for 30 minutes and provide fused output connections to the load. The system's voltage rating shall be _____ VAC input/output nominal. The inverter unit shall allow for fused connected emergency fixture(s) to be normally on, normally off, switched or dimmed without affecting lamp operation during a power failure.

Upon utility power loss, the inverter unit shall deliver 100% of its rated output to the emergency fixtures regardless of the local switch or dimmer (TRIAC) position, and will provide power to emergency fixtures at distances of up to 1000 feet. The housing shall be manufactured using 18-gauge steel for 300W & 600W/14-gauge steel for 1000W & 1440W with a white baked-on powder coat paint finish.

The unit's electronics shall include a self-contained inverter section with a fully automatic, thermal-compensating variable-rate battery charger, AC lockout feature, low battery voltage disconnect, overload, short circuit and brownout protection as standard. The unit shall utilize a sealed lead acid battery with a 10-year design life. The inverter system shall be cUL Listed and labeled. The unit shall be covered under a 1-year warranty on the electronics and battery and a 9-year pro-rata warranty on the battery. It shall meet or exceed the requirements of CSA 141-15.

SPECIFICATIONS

TRANSFER TIME: less than 1 second
VOLTAGE REGULATION ON EMERGENCY: +/- 3%
FREQUENCY REGULATION ON EMERGENCY: 60 Hz +/- 1%
LOAD POWER FACTOR RANGE: 0.9 leading to 0.9 lagging
OPERATING TEMPERATURE: 20° TO 30°C (68° TO 86°F)

WARRANTY

All **Ready-Lite®** inverter products receive 100% quality inspection before shipment to insure proper and satisfactory operation. When operated under normal conditions, **Ready-Lite®** inverter products will provide years of dependable service. This unit is backed by a complete 1-year warranty against defects in material or workmanship, and a 9-year prorata battery warranty.

Tho i	nvortor	unit cha	all ha	Ready-Lite®	modal.	

FEATURES

- Lamps operated: Incandescent LED, fluorescent lamps and ballast combinations, including TRIAC dimmable ballasts
- Components: High-efficiency pure sine wave inverter
- Temperature-compensated charger 12V oversized Valve Regulated lead acid (VRLA) hattery
- Construction: 18-gauge steel for 300W & 600W/14-gauge steel for 1000W & 1440W
- Emergency lighting supplied from one convenient, reliable source
- Input/Output voltage 120/120V 60Hz or 347/347V 60 Hz
- Replaceable output fuse protection
- Valve Regulated Lead Acid (VRLA) battery provides long-life and is maintenance free
- Line voltage allows remote mounting of emergency fixtures; distances up to 1000 ft.
- Low Battery Voltage Disconnect
- Unit comes standard with electonic lockout and brownout circuits
- Meets or exceeds all National Electrical Code and Life Safety Code Emergency Lighting Requirements
- Cabinet in factory white powder-coat paint finish
- May accept load to it's full capacity when load feature power factor of 0.9 or more
- Non audible self-diagnostic is standard. Nexus® system interface available with an improved minimum lost detection of 10%
- Standard lighting control override for 0-10V dimming systems
- Meets or exceeds the requirements of CSA 141-15

ELECTRICAL CHARACTERISTICS & DIMENSIONS

POWER	MAX. INPUT RATING		SINE	INSTALLATION	CABINET DIMENSIONS			NO. OF BATTERY	WEIGHT		WEIGHT W/O Battery	
RATING	120VAC	347VAC	WAVE	INSTALLATION	W"	Н"	D"	NO. OF DATIENT	120V	347V	120V	347V
300W	3.10	n/a	Pure	Wall	27"	12.25"	7.25"	1	55 lbs	n/a	30 lbs	n/a
600W	6.00	2.30	Pure	Wall	24"	20.25"	10.5"	2	105 lbs	117lbs	55 lbs	67lbs
1000W	11.60	3.60	Pure	Wall	24"	20.25"	14.5"	2	150 lbs	169 lbs	70 lbs	89 lbs
1440W	15.00	5.00	Pure	Wall	24"	20.25"	14.5"	2	190 lbs	214 lbs	75 lbs	99 lbs

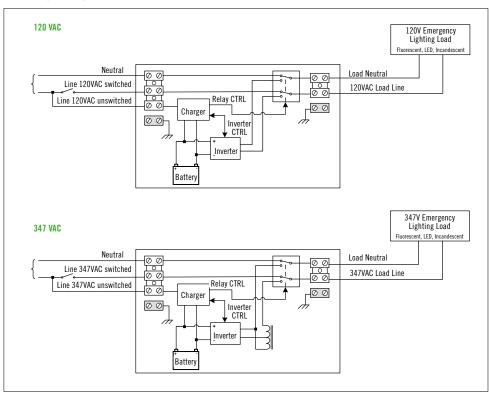




Туре:	
Project/Location:	
Contractor:	
Prepared By:	
Date:	
Model No.:	



WIRING DIAGRAM





POWER CONSUMPTION AND UNIT RATING

MODEL NUMBER	AC SPECS		EMERGENCY POWER AVAILABLE FOR LOAD						
MODEL NOMBER		NO SELUS	30MIN	1H00	1H30	2H00	4H00		
RMI-300	120Vac	3.10 Amps	300W	175W	125W	100W	50W		
RMI-600		6.00 / 2.30 Amps	600W	350W	250W	200W	100W		
RMI-1000	120 / 347Vac	11.60 / 3.60 Amps	1000W	585W	415W	330W	165W		
RMI-1440		15.00 / 5.00 Amps	1440W	842W	600W	480W	240W		

ORDERING INFORMATION

SERIES	CAPACITY	VOLTAGES IN/OUT	DIAGNOSTIC FEATURES	OPTIONS
RMI= Series	-300= 300W -600= 600W -1000= 1000W -1440= 1440W	-1= 120/120VAC, 60 Hz -3= 347/347VAC, 60 Hz*	Blank= auto-diagnostics, non-audible* -AD= auto-diagnostics, audible* -NAD= No diagnostics -NEX= NEXUS® wired system interface** -NEXF= NEXUS® wireless system interface**	-D3= time delay (15 minutes) -LC= line cord (120V only) -SAC= service alarm contact -TL= cord & twist lock plug (120V only)
		* Available only with 600W, 1000W & 1440W	* Minimum load required: 10% of unit capacity ** Please consult your sales representative	

EXAMPLE: RMI-1440-1







All information and specifications contained in this flyer are subject to change due to engineer design, errors and omissions.

Illustrations and diagrams within this flyer may vary from actual products.

 $\ \, \odot$ 2016. Thomas & Betts Limited. All rights reserved. Printed in Canada 03/16/500. Order no. RL-MINIINVERTER-E.

