Channels

Material

Steel channels are cold-roll formed from strip steel. Aluminum and fiberglass channels are extruded profiles.

Material thickness

All series 1,200	12 gauge material
All series 1,400	14 gauge material
All series 1,600	16 gauge ribbed material

Standard lengths

Standard lengths for channels are 10 ft. and 20 ft. with a tolerance of +1% in. Special lengths can be requested; however, minimum quantities may apply. Channels are sold per foot.

Warning

Load tables, charts and design criteria provided in this catalogue are intended as guides only. Selection of proper product, support spacing, erection and placement are the responsibility of the user. When improperly used as tools of erection, pipe hanger products have occasionally failed. To avoid an accident, the user is cautioned to use the product only as it was intended.

Concrete inserts Material

Superstrut continuous insert channel is manufactured from 12 gauge hot-rolled strip steel in two basic sizes as follows:

Cat. no. A302

1% in. x 1% in. % in. slot

Cat. no. B302 1% in. x 1% in. % in. slot

Standard lengths

Standard lengths are 10 ft. and 20 ft. Product is supplied with foam filler and end caps to prevent concrete from seeping into channel.

Application

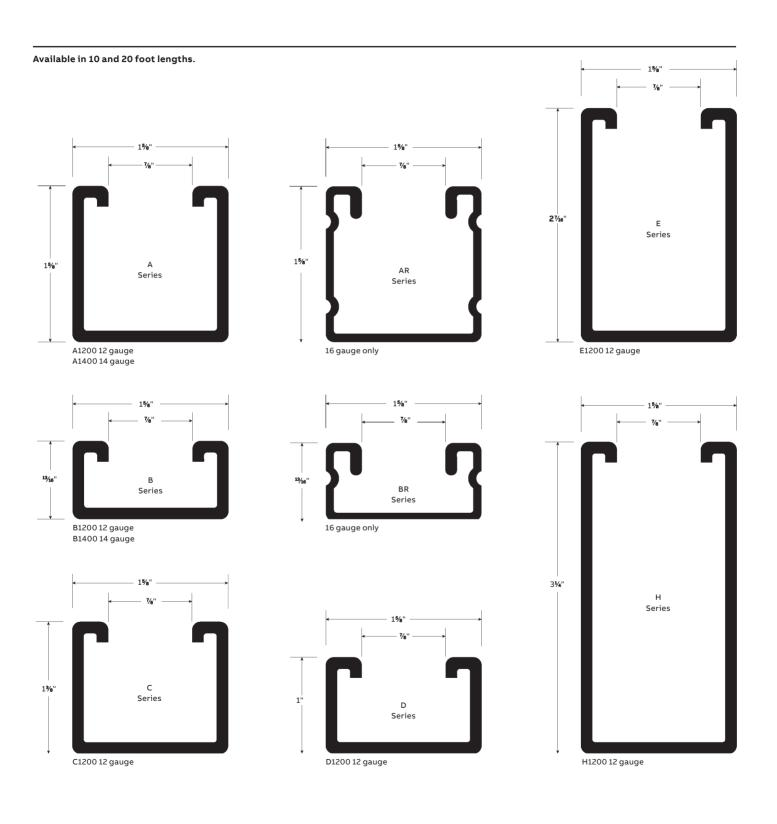
For casting into concrete walls, floors or ceilings to provide for attachment anywhere along the continuous slot.

Design data

Load ratings as shown have a safety factor of 3 in 3,000 psi hard rock concrete. Where sound concrete does not exist, the load ratings shall not apply. GoldGalv hardware finish is standard for all Superstrut concrete insert products. This is a multiprocess finish of electro-plated zinc, followed by gold-coloured zinc dichromate to give excellent corrosion resistance and a superior paint base.

For more information on load design, see page A67 for engineering data and specifications.

Channels at full scale



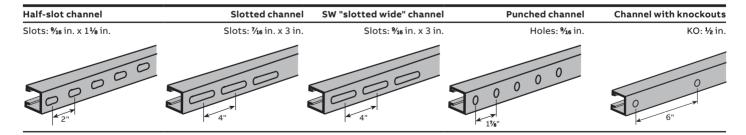
Channel selection chart

Channel	Hole configurations Length				Finish on steel			Special materials						
Series	HS	S	sw	Р	ко	ft.	B(C)	PG(C)	EG(C)	GoldGalv [®] HDG(C)	GR(C),GY(C),WH(C) AL(C)	T316L	SS6(C)
A1200						10 or 20								
A1400						10 or 20								
AR1600						10 or 20								
B1200						10 or 20								
B1400						10 or 20								
BR1600						10 or 20								
C1200						10 or 20								
D1200						10 or 20								
E1200						10 or 20								
H1200						10 or 20								

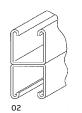
Legend

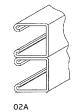
Examples	н	ole configuration		Finish on steel		Special materials
A120010PG	Suffix		Suffix		Suffix	
Plain channel, 10 ft., pre-galvanized finish —	Blank	Plain, no holes	B(C)	Bare	AL(C)	Aluminum
	HS	Half slot	PG(C)	Pre-galvanized	SS6(C)	Stainless steel type 316
B1400P10 Punched channel, 10 ft., GoldGalv finish E1200HS20HDG Half-slot channel, 20 ft., hot-dipped galvanized	S	Slotted	EG(C)	Electrogalvanized	T316L	Stainless steel type 316L
	SW	Slotted wide	Blank	GoldGalv®		
	Р	Punched	HDG(C)	Hot-dipped galvanized		
	KO	Knockout	GR(C),GY(C),WH(C)	Epoxy paint in green (GR)(C), grey (GY)(C) or white (WH)(C)		
		Standard offering		A minimum order quantity may apply		

Hole configuration



Welded combinations



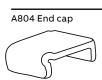


02C

03B

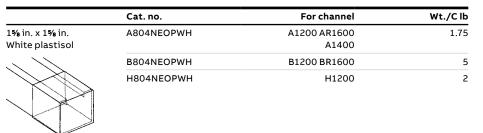
03D

End caps and closure strips

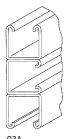


	Cat. no.	For channel	Wt./C lb
ар	A804EG	A1200	10
		A1400 AR1600	10
	B804EG	B1400 BR1600	5
	C804EG	C1200	8
	E804EG	E1200	15
	H804	H1400	20

Safety end cap

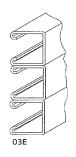


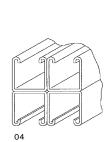
02B





03C





Examples

Two A1200 channels back to back are ordered as A1202. Two A1200 channels back to side are ordered as A1202C.

Aluminum back-to-back channel are extruded profiles. All other combinations are spot welded at every 4 inches. E and H series are not available in triple and quadruple.

01

04

Welded combinations

01 A243-1EGC End cap For A1200 channel Wt./C 16 lb

02 U-shape support A208HDGC A208EG Does not include stud nut or bolts. A208 A208S56C For series A and AR. Weight/C: 275 lb

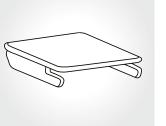
03 A213 Inside joiner For A1200 series only. Available only in GoldGalv® finish.

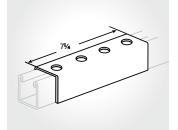
04 Pre-gavanized steel closure strip AB844PGC AB844PGCWH White epoxy powder coated

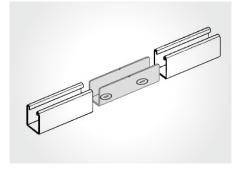
Also available in ALC (A844) Also plastic closure strip AB844PC colour: gold AB844PCGY colour: grey

05 Stainless steel closure strip AB844SS6CS (strapping not included)

- When used as a raceway, channel is normally installed with the slot up. After wiring has been completed the closure strip is installed.
 For all channels.
- Standard length: 10 ft.

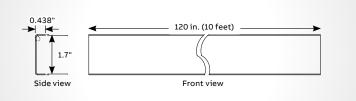












03

05

Concrete inserts

— SI400 Spot insert kit Std. pack 10

Cat. no.	Thread size	O.D. insert	Wt./C lb
SI400-3/8	¾−1 6	2 x 5⁄8	10
SI400-1/2	¹ / ₂ × 13 × 1 ¹ / ₄	2½ × 1/8	35

Other sizes available. Maximum recommended load: SI400-3/8 = 450 lb/204 kg SI400-1/2 = 1,000 lb/454 kg

